<u>EYFS – Mathematics – Number</u> <u>Counting Irregular Arrangements to 10</u>

Early Learning Goal:

ELG 11: Children count reliably with numbers from 1 to 20, place them in order and say which number is one more or one less than a given number. Using quantities and objects, they add and subtract two single digit numbers and count on or back to find the answer. They solve problems, including doubling, halving and sharing.

Development Matters Statements Links:

(M-N4) Knows that numbers identify how many objects are in a set.

(M-N21) Counts an irregular arrangement of up to ten objects.

Year 1 (1N2c) Read and write numbers from 1 to 20 in numerals and words.

Year 1 (Non-Statutory) Pupils practice counting (1, 2, 3...), ordering (for example, first, second, third ...), and to indicate a quantity (for example, 3 apples, 2 centimetres), including solving simple concrete problems, until they are fluent.

Ideas to meet M-N4:

Using this resource: Children to identify the different sets of objects with support. Discuss how many each object can be seen. Encourage children to count with you; pointing at each object in turn. Explain that the final number identifies how many are there in a set. 'There are ______ objects in this set.' Children to show the number using their fingers; attempt to write the number or trace the number written by an adult. In other areas of the classroom: Allow for the children to count and work with groups of objects, for example dominoes, small world objects, natural materials in the outdoor area, stones/ pebbles in the sand tray.

Ideas to meet M-N21:

Using this resource: Children to count each set of objects and represent this number in the table provided. Encourage the children to count systematically giving one number name to each object.

In other areas of the classroom: Allow for the children to count and work with irregular arrangements of objects, for example dominoes with irregular arrangements, small world objects, natural materials in the outdoor area, stones/ pebbles in the sand tray.

More **EYFS Mathematics** resources.

Did you like this resource? Don't forget to <u>review</u> it on our website.



classroomsecrets.co.uk

EYFS – Mathematics – Counting Irregular Arrangements to 10 – Teaching Information

<u>EYFS – Mathematics – Number</u> <u>Counting Irregular Arrangements to 10</u>

Contents

Teacher Pages

Page 1 – Teaching Information Page 3 – Suggested Questions Page 4 – Observation Sheet

Resource Pages for Children

Page 5 – Autumn Page 6 – Winter Page 7 – Spring Page 8 – Summer Page 9 – Animals Page 10 – Dinosaurs Page 11 – People Who Help Us Page 12 – Superheroes & Fairy Tales Page 13 – Transport



classroomsecrets.co.uk

EYFS – Mathematics – Counting Irregular Arrangements to 10 – Contents Page

Suggested questions for this resource:

M-N4	M-N23	Year 1 (1N4)
What objects can you see?	Can you count the objects?	Can you count the?
How many are in that group? (M-N5) Can you show the number using your fingers? (M-N12) Can you write the number?	Can you put the objects in order starting with the fewest? (M-N18) How many objects can you see altogether? (M-N19) How many are in the arrangement? (M-N25) Can you draw one more than ? (M-N28) Can you record how many there are and explain what you have written? (M-S10) Which object is next to the?	Can you write the quantity using words? Can you order the objects starting with the fewest/most? Can you draw one more than?
Exceeding	Exceeding	Extension question(s)
Can you count the objects? (M-N28) Can you record how many there are and explain what you have written?	What is 8 + 2? Can you use the images to help?	Can you write a number sentence using the images help you? E.G. 2 + 5 = 7 (snowflake + igloos = 7 objects in total)

classroomsecrets.co.uk

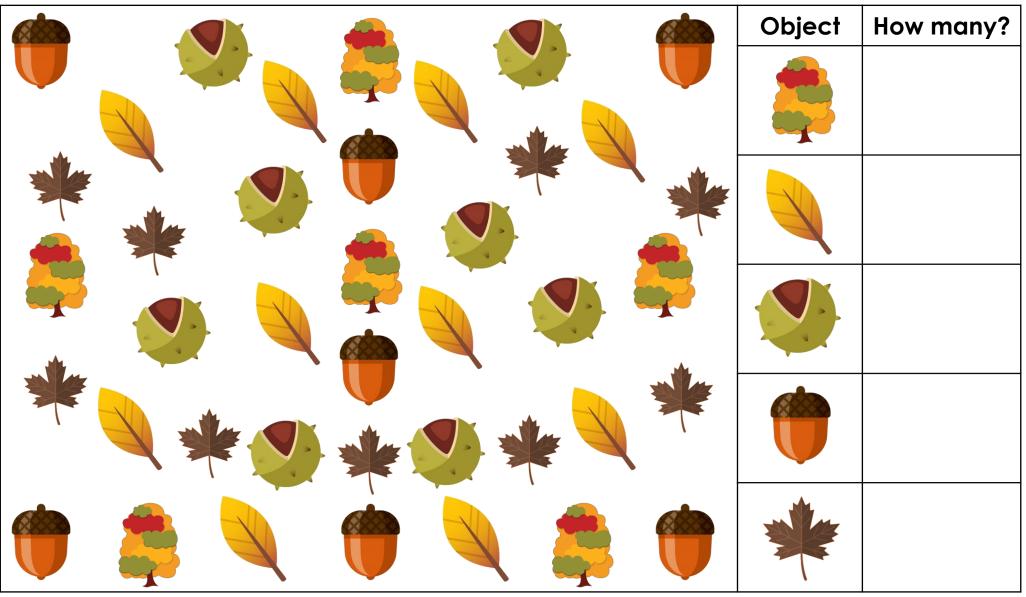


EYFS – Mathematics – Counting Irregular Arrangements to 10 – Suggested Questions

Counting Irregular Arrangements to 10

Name: Date:	Name: Date:
Completed by:	Completed by:
ELG 11 Children count reliably with numbers from one to 20, place them in order and say which number is one more or one less than a given number.	ELG 11 Children count reliably with numbers from one to 20, place them in order and say which number is one more or one less than a given number.
Development links: 30-50 months (M-N4) Know that numbers identify how many objects are in a set. 40-60 months (M-N23) Counts an irregular arrangement of up to 10 objects.	Development links: 30-50 months (M-N4) Know that numbers identify how many objects are in a set. 40-60 months (M-N23) Counts an irregular arrangement of up to 10 objects.
 Suggested links: 30-50 months (M-N5) Beginning to represent numbers using fingers, marks on paper or pictures. (M-N12) Shows an interest in representing numbers. (M-S3) Use positional language. (M-S4) Shows an interest in shape by talking about shape or arrangements. (L-W1) Sometimes gives meaning to marks as they draw and paint. 	Suggested links:30-50 months(M-N5) Beginning to represent numbers using fingers, marks on paper or pictures.(M-N12) Shows an interest in representing numbers.(M-S3) Use positional language.(M-S4) Shows an interest in shape by talking about shape or arrangements.(L-W1) Sometimes gives meaning to marks as they draw and paint.
 40-60 months (M-N12) Shows an interest in representing numbers. (M-N18) Counts objects to 10, and beginning to count beyond 10. (M-N19) Counts out up to 6 objects from a larger group. (M-N25) Says the number that is one more than a given number. (M-N28) Records, using marks that they can interpret and explain. (M-S10) Can describe their relative position such as 'behind' or 'next to'. (L-W3) Gives meaning to marks they make as they draw, write and paint. 	 40-60 months (M-N12) Shows an interest in representing numbers. (M-N18) Counts objects to 10, and beginning to count beyond 10. (M-N19) Counts out up to 6 objects from a larger group. (M-N25) Says the number that is one more than a given number. (M-N28) Records, using marks that they can interpret and explain. (M-S10) Can describe their relative position such as 'behind' or 'next to'. (L-W3) Gives meaning to marks they make as they draw, write and paint.
Characteristics of Effective Learning: Creating and thinking critically – thinking Active learning – motivation Playing and exploring – engagement	Characteristics of Effective Learning: Creating and thinking critically – thinking Active learning – motivation Playing and exploring – engagement
Other links and comments:	Other links and comments:
Next steps:	Next steps:
© Classroom Secrets Limited 2019	© Classroom Secrets Limited 2019

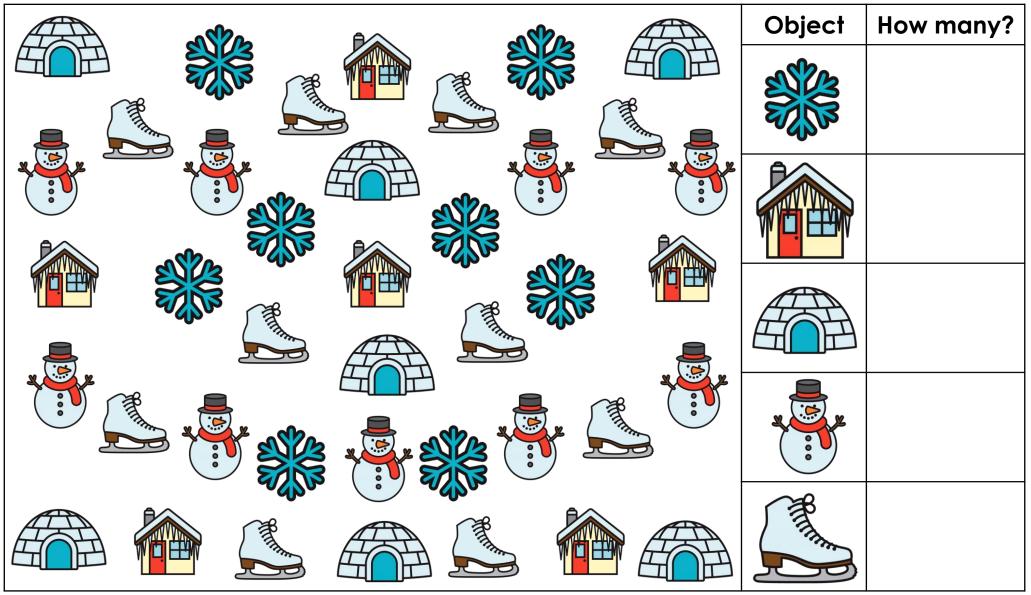




classroomsecrets.co.uk




EYFS – Counting Irregular Arrangements to 10 – Autumn



classroomsecrets.co.uk



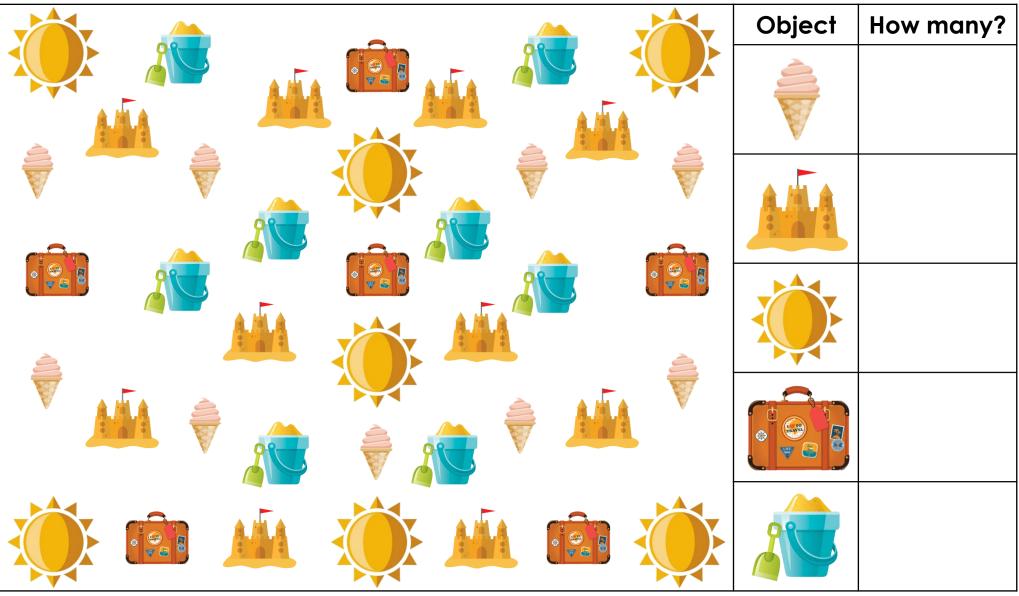
EYFS – Counting Irregular Arrangements to 10 – Winter



classroomsecrets.co.uk




EYFS – Counting Irregular Arrangements to 10 – Spring



classroomsecrets.co.uk



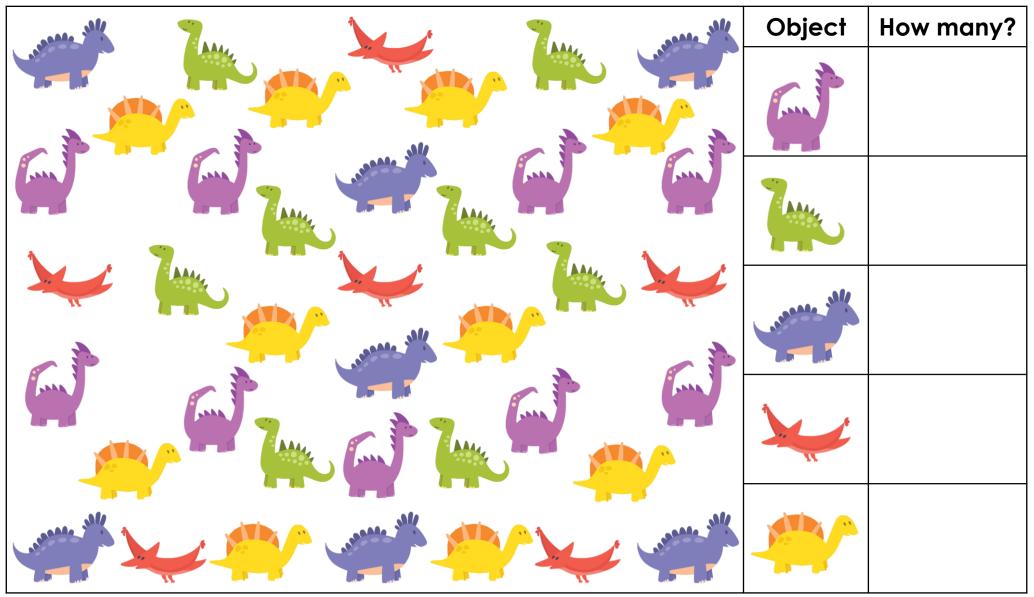
EYFS – Counting Irregular Arrangements to 10 – Summer



classroomsecrets.co.uk




EYFS – Counting Irregular Arrangements to 10 – Animals



classroomsecrets.co.uk




EYFS – Counting Irregular Arrangements to 10 – Dinosaurs



classroomsecrets.co.uk



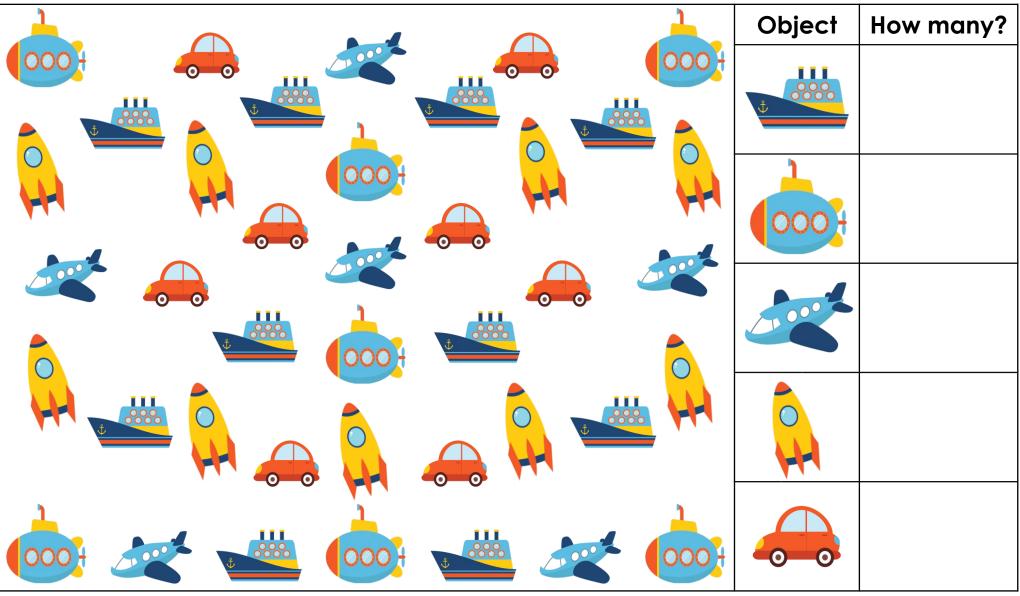
EYFS – Counting Irregular Arrangements to 10 – People Who Help Us



classroomsecrets.co.uk



EYFS – Counting Irregular Arrangements to 10 – Superheroes & Fairy Tales



classroomsecrets.co.uk



EYFS – Counting Irregular Arrangements to 10 – Transport