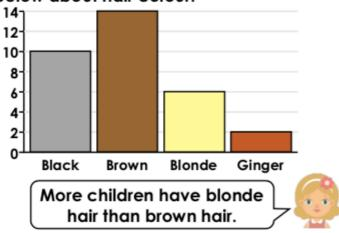
Concept: Statistics


Skill: I can interpret and present data using bar charts, tables and pictograms.

SMALL STEP: Bar Charts (R)

 Maleeha interprets the bar chart below about hair colour.

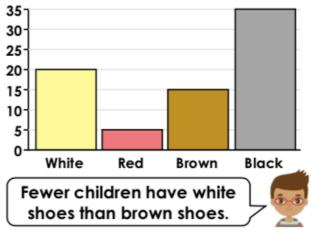


Is she correct? Explain your answer.



Working out/Answer

Jakub interprets the bar chart below about shoes.



Is he correct? Explain your answer.