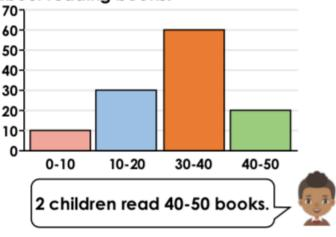
Concept: Statistics


Skill: I can interpret and present data using bar charts, tables and pictograms.

SMALL STEP: Bar Charts (R) - AMBER

1. Zain interprets the bar chart below about reading books.

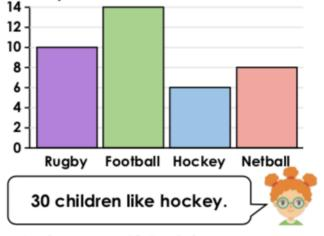


Is he correct? Explain your answer.



Working out/Answer

Olivia interprets the bar chart below about sports.



Is she correct? Explain your answer.